# Non-Blocking Communications





# Reusing this material



This work is licensed under a Creative Commons Attribution-NonCommercial-ShareAlike 4.0 International License.

http://creativecommons.org/licenses/by-nc-sa/4.0/deed.en\_US

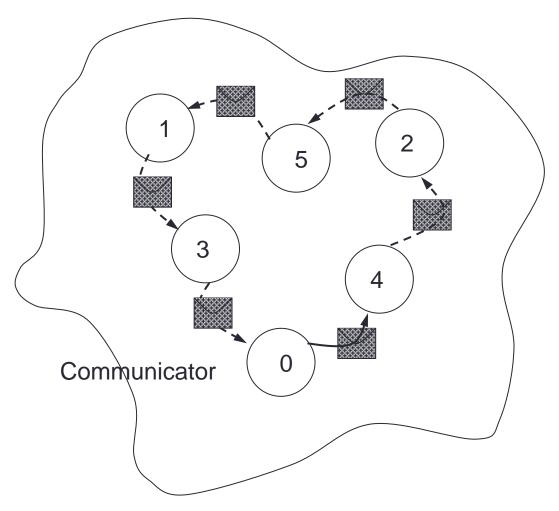
This means you are free to copy and redistribute the material and adapt and build on the material under the following terms: You must give appropriate credit, provide a link to the license and indicate if changes were made. If you adapt or build on the material you must distribute your work under the same license as the original.

Note that this presentation contains images owned by others. Please seek their permission before reusing these images.





#### Deadlock







#### Completion

- The mode of a communication determines when its constituent operations complete.
  - i.e. synchronous / asynchronous
- The form of an operation determines when the procedure implementing that operation will return
  - i.e. when control is returned to the user program





#### **Blocking Operations**

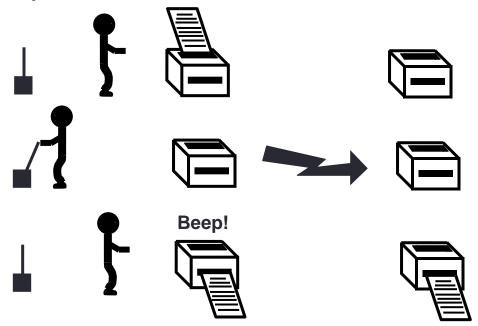
- Relate to when the operation has completed.
- Only return from the subroutine call when the operation has completed.
- These are the routines you used thus far
  - MPI\_Ssend
  - MPI\_Recv





# Non-Blocking Operations

 Return straight away and allow the sub-program to continue to perform other work. At some later time the sub-program can test or wait for the completion of the non-blocking operation.







#### Non-Blocking Operations

- All non-blocking operations should have matching wait operations. Some systems cannot free resources until wait has been called.
- A non-blocking operation immediately followed by a matching wait is equivalent to a blocking operation.
- Non-blocking operations are not the same as sequential subroutine calls as the operation continues after the call has returned.





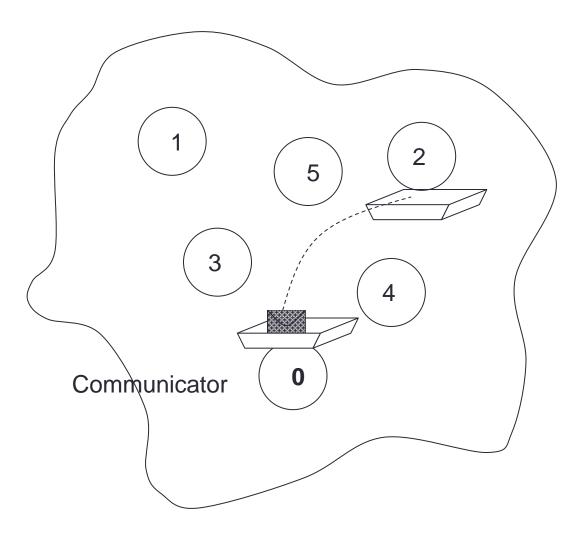
#### Non-Blocking Communications

- Separate communication into three phases:
- Initiate non-blocking communication.
- Do some work (perhaps involving other communications?)
- Wait for non-blocking communication to complete.





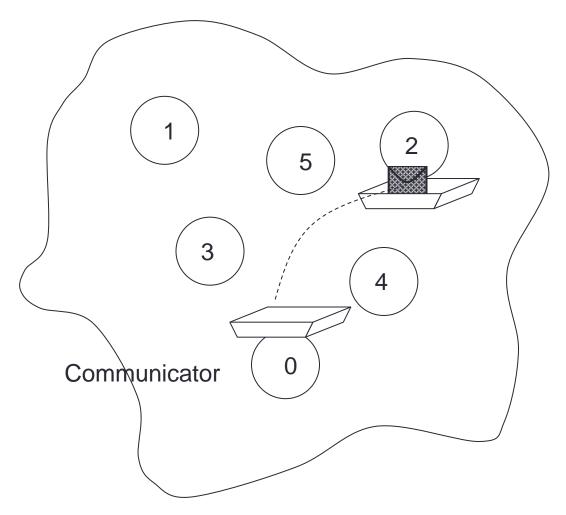
# Non-Blocking Send







# Non-Blocking Receive







#### Handles used for Non-blocking Comms

- datatype same as for blocking (MPI\_Datatype or INTEGER).
- communicator same as for blocking (MPI\_Comm or INTEGER).
- request MPI\_Request or INTEGER.
- A request handle is allocated when a communication is initiated.





#### Non-blocking Synchronous Send

```
• C:
 int MPI Issend(void* buf, int count,
                MPI Datatype datatype, int dest,
                int tag, MPI Comm comm,
                MPI Request *request)
 int MPI Wait(MPI Request *request,
              MPI Status *status)
Fortran:
      MPI ISSEND (buf, count, datatype, dest,
                 tag, comm, request, ierror)
      MPI WAIT(request, status, ierror)
```





#### Non-blocking Receive

```
• C:
 int MPI Irecv(void* buf, int count,
               MPI Datatype datatype, int src,
               int tag, MPI Comm comm,
               MPI Request *request)
 int MPI Wait(MPI Request *request,
              MPI Status *status)
Fortran:
      MPI IRECV (buf, count, datatype, src,
                tag, comm, request, ierror)
      MPI WAIT(request, status, ierror)
```





#### Blocking and Non-Blocking

- Send and receive can be blocking or non-blocking.
- A blocking send can be used with a non-blocking receive, and vice-versa.
- Non-blocking sends can use any mode synchronous, buffered or standard
- Synchronous mode affects completion, not initiation.





#### **Communication Modes**

NON-BLOCKING OPERATION	MPI CALL
Standard send	MPI_ISEND
Synchronous send	MPI_ISSEND
Buffered send	MPI_IBSEND
Receive	MPI_IRECV





#### Completion

- Waiting versus Testing.
- C:

Fortran:

```
MPI_WAIT(handle, status, ierror)
MPI TEST(handle, flag, status, ierror)
```





# Example (C)

```
MPI Request request;
MPI Status status;
if (rank == 0)
    MPI Issend (sendarray, 10, MPI INT, 1, tag,
               MPI COMM WORLD, &request);
    Do something else while Issend happens();
    // now wait for send to complete
    MPI Wait (&request, &status);
else if (rank == 1)
    MPI Irecv(recvarray, 10, MPI INT, 0, tag,
                MPI COMM WORLD, &request);
    Do something else while Irecv happens();
// now wait for receive to complete;
   MPI Wait (&request, &status);
```





#### Example (Fortran)

```
integer request
integer, dimension (MPI STATUS SIZE) :: status
if (rank == 0) then
    CALL MPI ISSEND (sendarray, 10, MPI INTEGER, 1, tag,
               MPI COMM WORLD, request, ierror)
    CALL Do something else while Issend happens()
    ! now wait for send to complete
    CALL MPI Wait (request, status, ierror)
else if (rank == 1) then
    CALL MPI IRECV (recvarray, 10, MPI INTEGER, 0, tag,
                MPI COMM WORLD, request, ierror)
    CALL Do something else while Irecv happens()
    ! now wait for receive to complete
    CALL MPI Wait (request, status, ierror)
```

endif





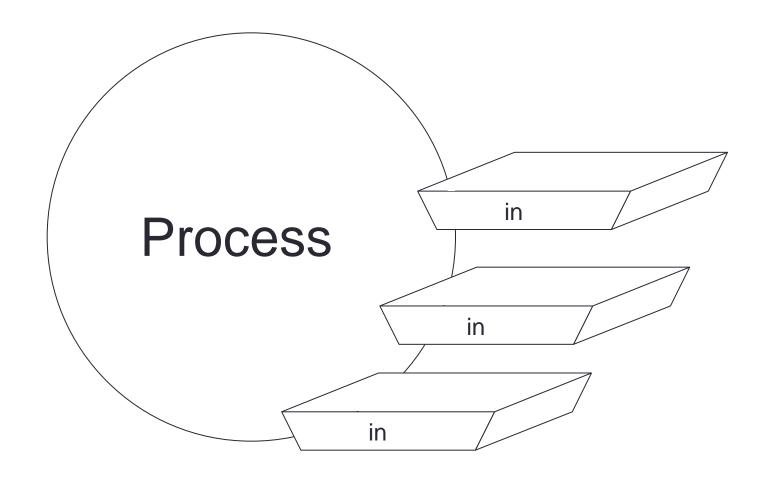
#### Multiple Communications

- Test or wait for completion of one message.
- Test or wait for completion of all messages.
- Test or wait for completion of as many messages as possible.





#### Testing Multiple Non-Blocking Comms







#### Combined Send and Receive

- Specify all send / receive arguments in one call
  - MPI implementation avoids deadlock
  - useful in simple pairwise communications patterns, but not as generally applicable as non-blocking





#### Exercise

#### Rotating information around a ring

- See Exercise 4 on the sheet
- Arrange processes to communicate round a ring.
- Each process stores a copy of its rank in an integer variable.
- Each process communicates this value to its right neighbour, and receives a value from its left neighbour.
- Each process computes the sum of all the values received.
- Repeat for the number of processes involved and print out the sum stored at each process.





#### Possible solutions

- Non-blocking send to forward neighbour
  - blocking receive from backward neighbour
  - wait for forward send to complete
- Non-blocking receive from backward neighbour
  - blocking send to forward neighbour
  - wait for backward receive to complete
- Non-blocking send to forward neighbour
- Non-blocking receive from backward neighbour
  - wait for forward send to complete
  - wait for backward receive to complete





#### **Notes**

- Your neighbours do not change
  - send to left, receive from right, send to left, receive from right, ...
- You do not alter the data you receive
  - receive it
  - add it to you running total
  - pass the data *unchanged* along the ring
- You must not access send or receive buffers until communications are complete
  - cannot read from a receive buffer until after a wait on irecv
  - cannot overwrite a send buffer until after a wait on issend



