# Parallel Models

Different ways to exploit parallelism













# Reusing this material



This work is licensed under a Creative Commons Attribution-NonCommercial-ShareAlike 4.0 International License.

http://creativecommons.org/licenses/by-nc-sa/4.0/deed.en\_US

This means you are free to copy and redistribute the material and adapt and build on the material under the following terms: You must give appropriate credit, provide a link to the license and indicate if changes were made. If you adapt or build on the material you must distribute your work under the same license as the original.

Acknowledge EPCC as follows: "© EPCC, The University of Edinburgh, www.epcc.ed.ac.uk"

Note that this presentation contains images owned by others. Please seek their permission before reusing these images.



#### **Outline**

- Shared-Variables Parallelism
  - threads
  - shared-memory architectures
- Message-Passing Parallelism
  - processes
  - distributed-memory architectures
- Practicalities
  - usage on real HPC architectures





#### **Shared Variables**

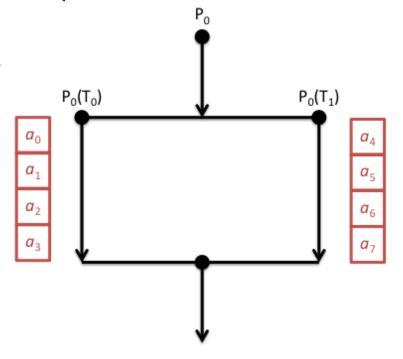
Threads-based parallelism





### Shared-memory concepts

- Have already covered basic concepts
  - threads can all see data of parent process
  - can run on different cores
  - potential for parallel speedup








# Analogy

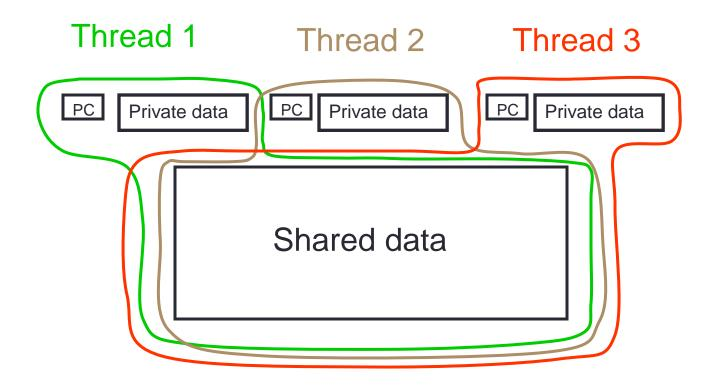
- One very large whiteboard in a two-person office
  - the shared memory
- Two people working on the same problem
  - the threads running on different cores attached to the memory
- How do they collaborate?
  - working together
  - but not interfering
- Also need private data







#### **Threads**







#### **Thread Communication**

#### Thread 1

Thread 2

Program

mya=a+1

Private data

23

24

Shared data







### Synchronisation

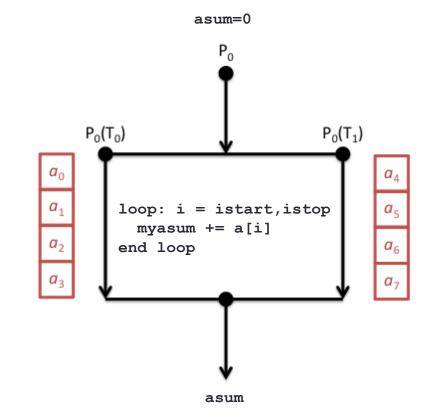
- Synchronisation crucial for shared variables approach
  - thread 2's code must execute after thread 1
- Most commonly use global barrier synchronisation
  - other mechanisms such as locks also available
- Writing parallel codes relatively straightforward
  - access shared data as and when its needed
- Getting correct code can be difficult!





### Specific example

- Computing  $asum = a_0 + a_1 + ... a_7$ 
  - shared:
    - main array: a [8]
    - result: asum
  - private:
    - loop counter: i
    - loop limits: istart, istop
    - local sum: myasum
  - synchronisation:
    - thread0: asum += myasum
    - barrier
    - thread1: asum += myasum







#### Reductions

 A reduction produces a single value from associative operations such as addition, multiplication, max, min, and, or.

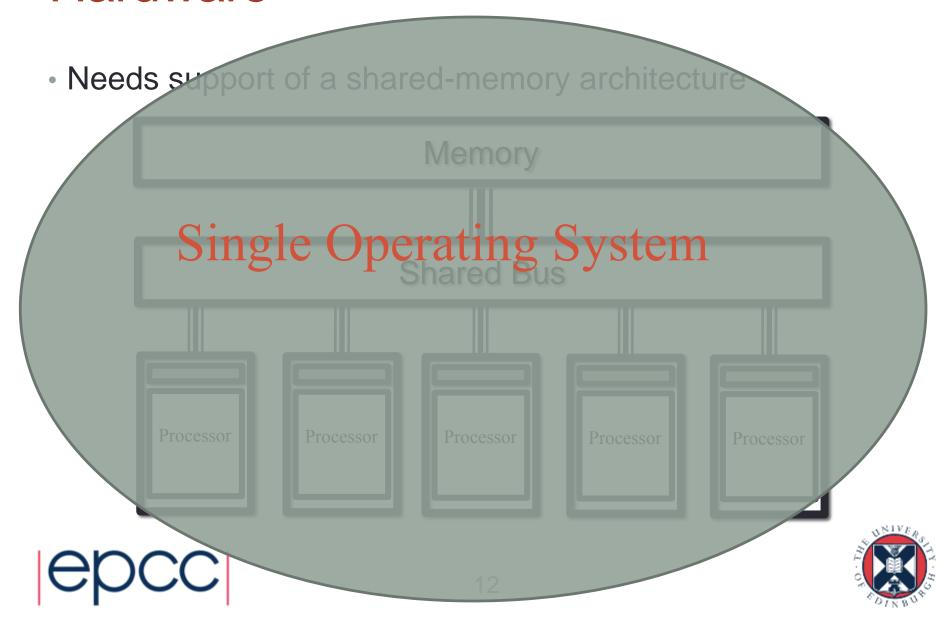
```
asum = 0;
for (i=0; i < n; i++)
   asum += a[i];</pre>
```

- Only one thread at a time updating asum removes all parallelism
  - each thread accumulates own private copy; copies reduced to give final result.
  - if the number of operations is much larger than the number of threads, most of the operations can proceed in parallel
- Want common patterns like this to be automated
  - not programmed by hand as in previous slide

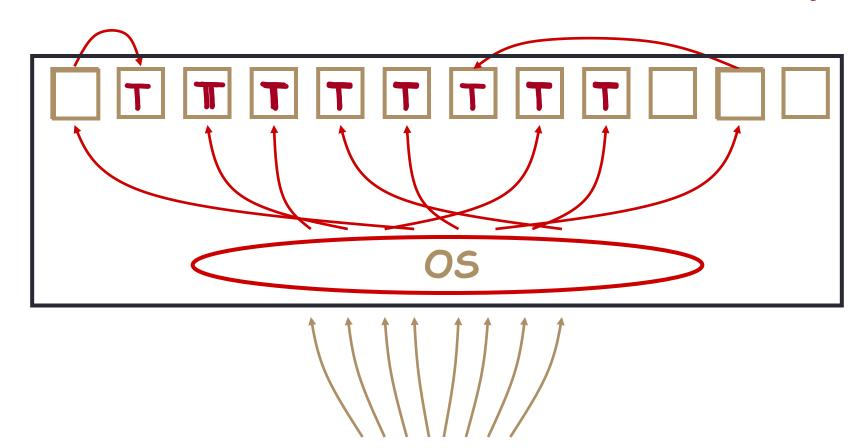




#### Hardware



### Thread Placement: Shared Memory



User





#### Threads in HPC

- Threads existed before parallel computers
  - Designed for *concurrency*
  - Many more threads running than physical cores
    - scheduled / descheduled as and when needed
- For parallel computing
  - Typically run a single thread per core
  - Want them all to run all the time
- OS optimisations
  - Place threads on selected cores
  - Stop them from migrating





#### **Practicalities**

- Threading can only operate within a single node
  - Each node is a shared-memory computer (e.g. 24 cores on ARCHER)
  - Controlled by a single operating system
- Simple parallelisation
  - Speed up a serial program using threads
  - Run an independent program per node (e.g. a simple task farm)
- More complicated
  - Use multiple processes (e.g. message-passing next)
  - On ARCHER: could run one process per node, 24 threads per process
    - or 2 procs per node / 12 threads per process or 4 / 6 ...





### Threads: Summary

- Shared blackboard a good analogy for thread parallelism
- Requires a shared-memory architecture
  - in HPC terms, cannot scale beyond a single node
- Threads operate independently on the shared data
  - need to ensure they don't interfere; synchronisation is crucial
- Threading in HPC usually uses OpenMP directives
  - supports common parallel patterns
  - e.g. loop limits computed by the compiler
  - e.g. summing values across threads done automatically





# Message Passing

Process-based parallelism





# Analogy

- Two whiteboards in different single-person offices
  - the distributed memory
- Two people working on the same problem
  - the processes on different nodes attached to the interconnect
- How do they collaborate?
  - to work on single problem
- Explicit communication
  - e.g. by telephone
  - no shared data









#### Process communication

Process 1

Process 2

Program

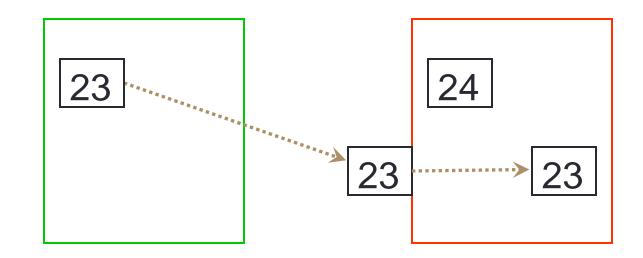
a = 23

Send(2,a)

Recv(1,b)

a=b+1

Data







### Synchronisation

- Synchronisation is automatic in message-passing
  - the messages do it for you
- Make a phone call ...
  - ... wait until the receiver picks up
- Receive a phone call
  - ... wait until the phone rings
- No danger of corrupting someone else's data
  - no shared blackboard





#### Communication modes

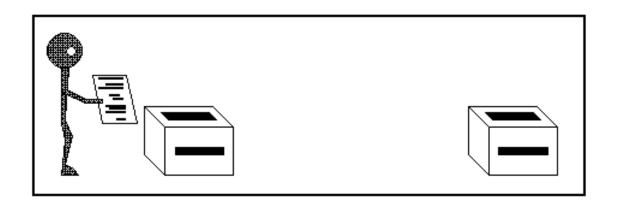
- Sending a message can either be synchronous or asynchronous
- A synchronous send is not completed until the message has started to be received
- An asynchronous send completes as soon as the message has gone
- Receives are usually synchronous the receiving process must wait until the message arrives





# Synchronous send

- Analogy with faxing a letter.
- Know when letter has started to be received.

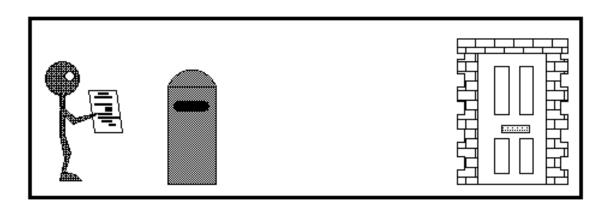






# Asynchronous send

- Analogy with posting a letter.
- Only know when letter has been posted, not when it has been received.







#### Point-to-Point Communications

- We have considered two processes
  - one sender
  - one receiver
- This is called point-to-point communication
  - simplest form of message passing
  - relies on matching send and receive
- Close analogy to sending personal emails





# Message Passing: Collective communications

Process-based parallelism






#### **Collective Communications**

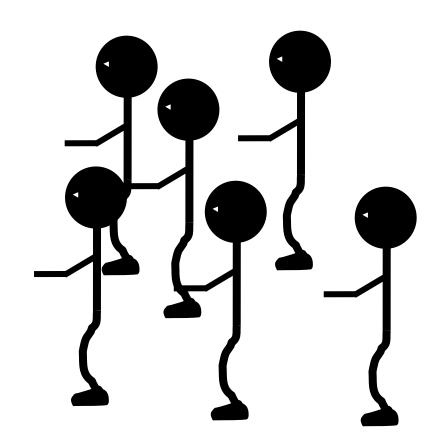
- A simple message communicates between two processes
- There are many instances where communication between groups of processes is required
- Can be built from simple messages, but often implemented separately, for efficiency





### Broadcast: one to all communication



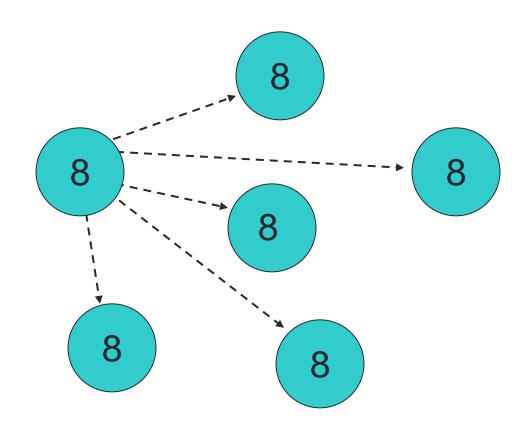






### **Broadcast**

From one process to all others

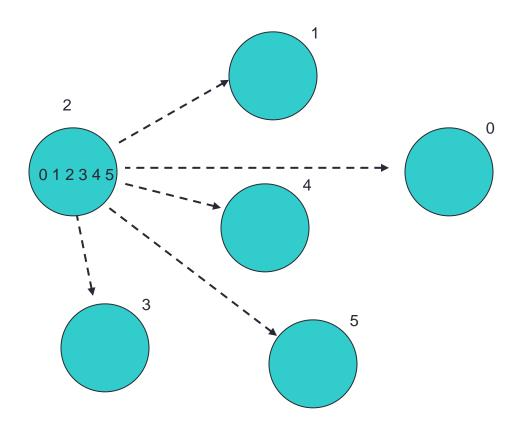






### Scatter

Information scattered to many processes

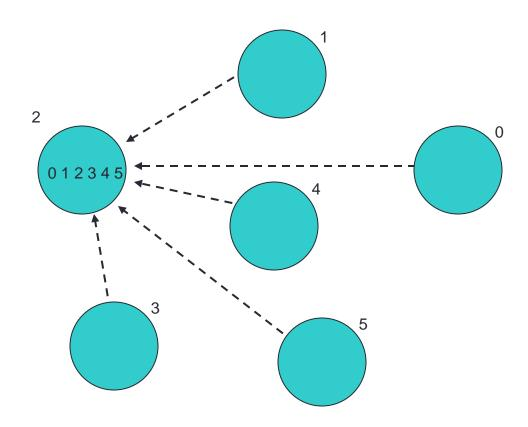






### Gather

Information gathered onto one process



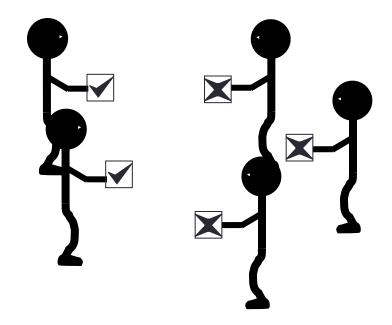




### **Reduction Operations**

Combine data from several processes to form a single result

#### Strike?

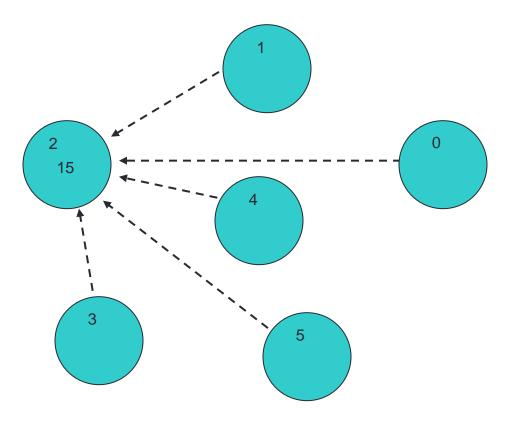






### Reduction

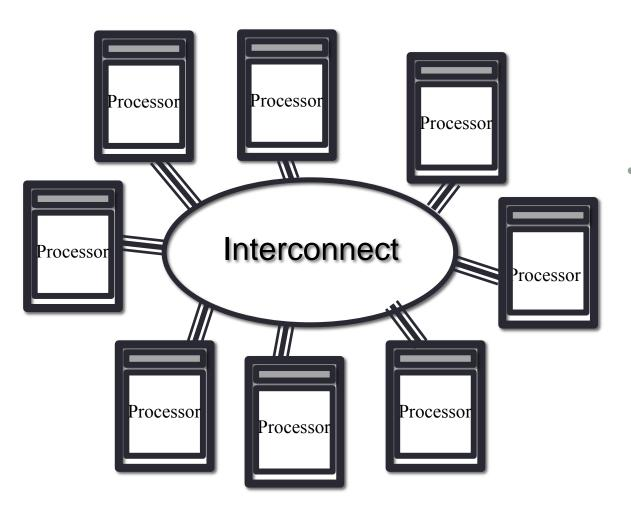
• Form a global sum, product, max, min, etc.







#### Hardware



- Natural map to distributed-memory
  - one process per processor-core
  - messages go over the interconnect, between nodes/OS's





### Processes: Summary

- Processes cannot share memory
  - ring-fenced from each other
  - analogous to white boards in separate offices
- Communication requires explicit messages
  - analogous to making a phone call, sending an email, ...
  - synchronisation is done by the messages
- Almost exclusively use Message-Passing Interface
  - MPI is a library of function calls / subroutines






### **Practicalities**

How we use the parallel models





#### **Practicalities**




- 8-core machine might only have 2 nodes
  - how do we run MPI on a real HPC machine?
- Mostly ignore architecture
  - pretend we have single-core nodes
  - one MPI process per processor-core
  - e.g. run 8 processes on the 2 nodes
- Messages between processorcores on the same node are fast
  - but remember they also share access to the network





# Message Passing on Shared Memory

- Run one process per core
  - don't directly exploit shared memory
  - analogy is phoning your office mate
  - actually works well in practice!
- Message-passing programs run by a special job launcher
  - user specifies #copies
  - some control over allocation to nodes







# Summary





### Summary

- Shared-variables parallelism
  - uses threads
  - requires shared-memory machine
  - easy to implement but limited scalability
  - in HPC, done using OpenMP compilers
- Distributed memory
  - uses processes
  - can run on any machine: messages can go over the interconnect
  - harder to implement but better scalability
  - on HPC, done using the MPI library



